
WY CME Provider Scorecard

2nd and 3rd QUARTER SFY 2024





WY CME Provider Scorecard 2nd and 3rd Q SFY 2024



Provider Scorecard Aggregate Results	Q2 SFY 2024	Q3 SFY 2024
Minimum Contacts Baseline 98% for Q2; 99% for Q3	99%	98%
Not Engaged Baseline 10% for Q2; 16% for Q3	16%	15%
Implementation Baseline 70% for Q2; 52% for Q3	52%	58%
Average Length of Stay Baseline 316 days for Q2; 256 days for Q3	256 days	265 days
Efficiency: Authorization Documentation Baseline 96.6%	94%	98%
Fidelity (WFI-EZ) Baseline 70%	62%	58%
CANS Improved Baseline 50%	54%	44%
Graduation Baseline 47% for Q2; 37% for Q3	37%	34%






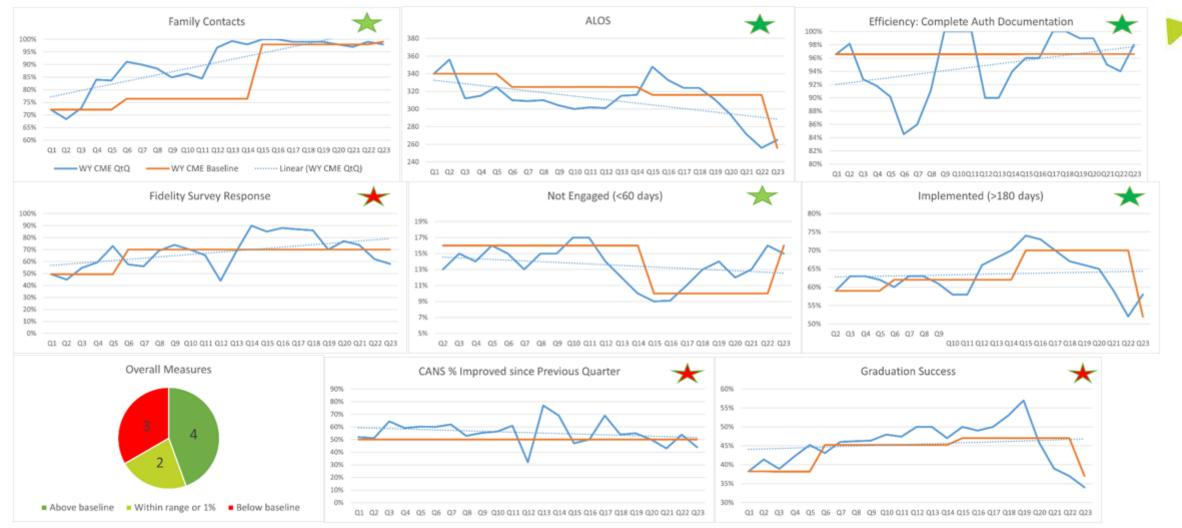
WY CME Quarter over Quarter (Q2)





WY CME Quarter over Quarter (Q3)







WY CME Provider Scorecard

1 4

The Provider Scorecard Manual can be found on the Magellan of Wyoming website for additional reference.



